# TVARIOUS SCREW IN CARTRIDGE AND MODULES





#### FLOW CONTROL VALVE TYPE

## FT243/5-38

20 l/min 25 MPa (250 bar)

### 1 DESCRIPTION

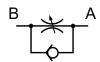
Those valves are to be mounted in very simple cavities M18x1 (see drawing) and give free flow in one direction and adjustable controlled flow on the reverse direction.



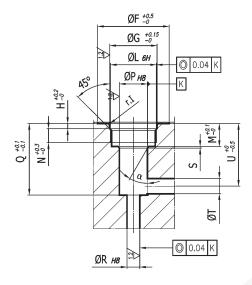
## 2 ORDERING CODE

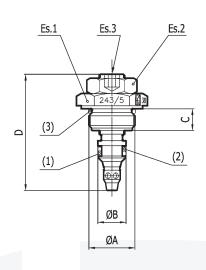
(1)					
FT	243	/	5	-	38

(1) FT243/5: 1 way flow control valve needle type



(subject to technical and dimensional changes without notice)





## 3 TYPICAL DIAGRAMS

